
imagine



Contents

p.01 Introducing the Imagine PatioDoor

p.02 Chooseyour opening configurations and style


p.04 Chooseyour colour and woodgrain

p.06 Choose your hardware

p.08 Featuresand benefits

p.10 Your five star guarantee





Introduction

Enjoythe blend of indoor and outdoor living with the Imagine Patio Door, allowing light, spaceand fresh air into your home with all the security, safety, style and practicality you would expect by choosing uPVCPatio Doors from VEKAGroup.

The beauty of the Imagine Patio Door lies in its ability to provide virtually unhindered viewsof your garden while barely touching your living space. Your Imagine Patio Door has quality, security and thermal insulation built-in — not to mention beautiful aesthetics!

With a range of smooth colour and woodgrain options, a suite of specially selected handles and low easy-accessoption for a seamlesstransition from living spaceto garden, your Imagine Patio Door can be tailored to your style and needs.



Contact your installer today to discuss the many opening configurations, threshold choices or personalisation options available for your Imagine Patio Door.



02

Your Imagine Patio Door, your way

Your options:



Multiple thresholds including a low easy accessoption



Add amidrail for letterplates, house numbersand other door furniture



Choosefrom two, three or four pane configurations



Option for both doorsto slide

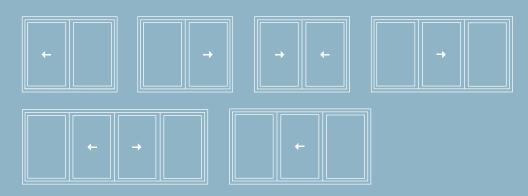


Internal or external sliding sashes



Double or triple glazing

These are just a few of the potential style variations available:



If you can't see the style you're looking for, askyour Installer for further options.

There'sno need to choose between style and function with the Imagine Patio Door. For clean cut lines and neat aesthetics, opt for a bevelled frame, or to soften the appearance choose the rounded detail of a sculptured frame.

On the inside, a completely flush frame allows your door to blend harmoniously into any room. Also providing an exceptionally neat plaster line.

It'sall in the detail!



Speakto your installer to find out about all the possible options.





A collection of colours has been carefully developed with a variety of homes in mind – so you can rest assured you will find the perfect colour to suit your style.

Choosea smooth colour for a more contemporary feel or to mirror the traditional aestheticsof stained or painted timber select a woodgrain colour.

You can even choose to have one colour on the outside and another on the inside!

You may choose a contemporary finish such as Anthracite Greyfor the outside yet opt for a brighter White on the inside to complement your décor.





Requesta free swatch book to find out about the full colour and woodgrain options.



Hardware that keepsyour home safe, secure and stylish

eveloped in partnership with ERAand designed to meet PAS24, the locking components on the Imagine Patio Door have been designed with peace of mind built-in, providing a formidable barrier against intruders. Imagine Patio Doors are beautiful inside and out and despite their good looks and smooth effortless opening, there is no compromise on security. Soyou can rest assured that your new door will provide the safety, security and style you and your home deserve.

To keep your family safeindoorsand intrudersout, simply turn the extended lever on the handle to engage the high security interlock claw. Byclosing the door and locking the mechanism, the door isfully secured without the need for additional locking devices. For ease of locking, Imagine Patio Doors don't have unsightly high or low plunge boltson the face of the frame allowing for aesthetically pleasing sightlines and easyopening.





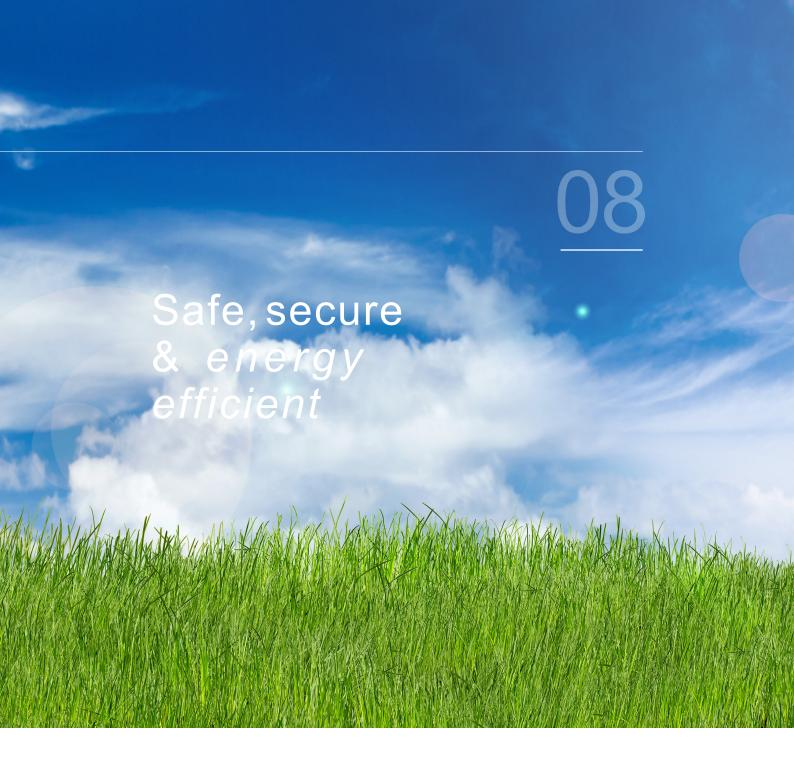


What is PAS24?

Imagine Patio Doors are PAS24 ready- meaning they have been designed to meet the British standardfor window and door security.



For advice on tailoring your handles to the style of your home and to complement your masonry, speak to our friendly team to discuss the many options available.







Energy efficient

By using triple glazing, a U-Value of 1.2 can be achieved, reducing energy bill costs and increasing energy efficiency.

Imagine Patio Doorscan reach an indicativeWERrating of A+2 using double glazing and A+3 using triple glazing.





Safeand secure

The PAS24 ready locking kit formsa formidable barrier against intruders.
Guaranteed by ERAyou can rest assuredthat in the unlikely event of locking component failure, you will be compensated.



Weather resistant

Multiple chamber sashes, theoption for triple glazing, double brush sealson all four sidesand an innovative quadruple-seal interlock keepsthe warmth in and the weather out.



Bring the outdoorsin

Maximum sashsizeup to 1.5 metres, chooseup to four glazing panelsand the option for multiple sliding doorsallowing light to flood into your living space.

Your **ERA**Five Star Guarantee



Imagine a Patio Door with the UK's most comprehensive security guarantee and benefits worth up to £5000 if locking components fail. Your Imagine Patio Door has style, security and peace of mind built-in, using high security locking systems from ERA.



to you, the homeowner:



Savingson the cost of your home insurance

Most insurers recognise that having high security hardware on your windows and doors reduces the risk of forced entry - so they can reduce your premiums.



24/7 help when you needit

The ERA Five Star Guarantee gives you access to a FREEcall out service operating 24 hours a day, 365 days a year.



Up to £1,000 home insurance excesspaid

The quality, security and reliability of the locking components on the Imagine Patio Door means that they are guaranteed against force of entry for 10 years.



Up to £1,000 towardsa repair or replacement

ERA is so confident in the Imagine Patio Door's capacity to deter burglars that, if the door fails, they will pay up to £1000 toward, the cost of repair or replacement.



A £1,000 cheque to compensate you

In the unlikely event of a break-in succeeding through the failure of an Imagine ERA Five Star Guaranteed door, you will be given a cheque for £1,000 to compensate you for the inconvenience caused.







imagine



Window Warehouse Ltd

Dragon Industrial Estate Fitzherbert Road Portsmouth Select PO6 1SQ

Tel: 02392327744 Email: info@window-warehouse.co.uk www.window-warehouse.co.uk

Imagesare for illustration purposeonly. We reserve the right to change product specification at any time.

Due to the limitations of the printing processwe recommend that an accurate colour swatch is requested prior to ordering. The company cannot accept any responsibility for colours or images shown in this brochure.

All information within this brochure is correct at time of going to print.

